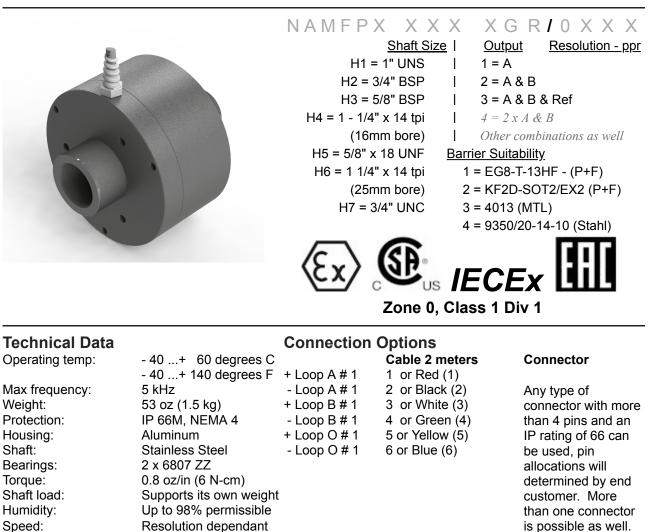


Series NAMFPX NAMUR (DIN 19234) encoder with threaded shafts for drawworks



Shock: 10g (6 msec) Vibration: 5g (500 Hz)

Max. ppr

Output for Channels A&B and O

512

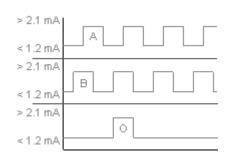


Diagram is shown clockwise

Output for 2 x A&B Channels

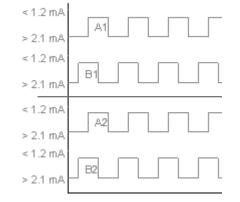


Diagram is shown clockwise





Certifications

Best suited to work with the following isolators: P+F KFD2 SOT2 EX2

IP 66M ATEX [Certificate] IECEx [Certificate] CSA [Certificate] GOST-CU [Certificate]

Mounting Instructions

Thread the encoder shaft onto the matching threaded shaft and tighten both ends. Add a bit of copper slip for it not to seize up. To keep encoder from rotating: have a pin to prevent rotation in one of the mounting holes, or a bracket bolted onto the mounting holes, or simply tie wrap the cable. Whatever is done, ensure there is a bit of play between encoder and mounting arrangement to prevent bearing damage. Hook up the encoder with the connections as described. Make sure power supply meets specifications.

Dimensions

